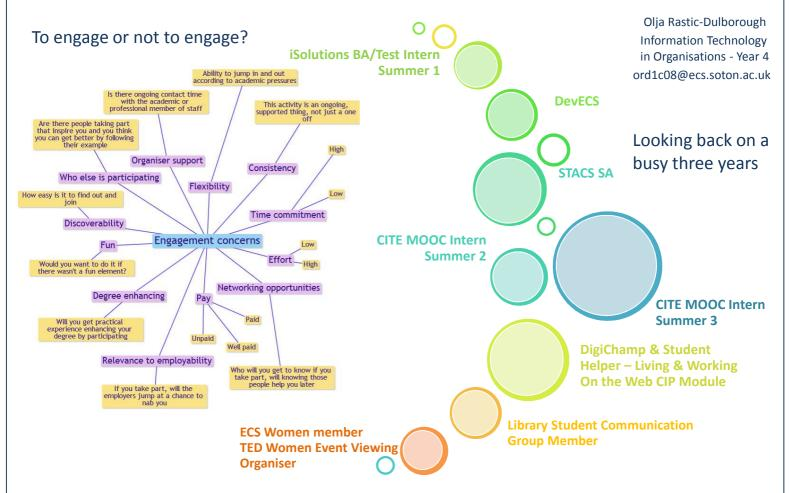
## **Engaged Student – A Reflection**

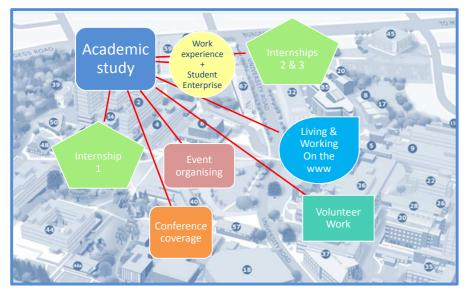





## Rating the experiences and evaluating the benefits

| Activity                   | Discoverability | Organiser<br>support 💌 | Flexibility | Time<br>comitment 💌 | Consistency | Effort 🔽 | Pay | Networking<br>opportunities | Relevance to<br>employability | Degree<br>enhancing 💌 | Fun | Who else is participating | Score 🔽 | %      |
|----------------------------|-----------------|------------------------|-------------|---------------------|-------------|----------|-----|-----------------------------|-------------------------------|-----------------------|-----|---------------------------|---------|--------|
| iSolutions Internship      | 3               | 4                      | 2           | 5                   | 5           | 5        | 3   | 5                           | 5                             | 5                     | 3   | 2                         | 47      | 78.33% |
| CITE Internship 1          | 4               | 5                      | 4           | 5                   | 5           | 5        | 3   | 3                           | 5                             | 5                     | 4   | 3                         | 51      | 85.00% |
| CITE Internship 2          | 4               | 5                      | 4           | 5                   | 5           | 5        | 3   | 3                           | 5                             | 5                     | 4   | 3                         | 51      | 85.00% |
| DevECS                     | 4               | 2                      | 2           | 5                   | 1           | 4        | 2   | 4                           | 5                             | 5                     | 5   | 5                         | 44      | 73.33% |
| DigiChamp                  | 3               | 4                      | 5           | 3                   | 4           | 3        | 4   | 5                           | 3                             | 3                     | 5   | 5                         | 47      | 78.33% |
| Communication<br>Group     | 1               | 5                      | 5           | 1                   | 5           | 1        | 0   | 1                           | 3                             | 2                     | 4   | 2                         | 30      | 50.00% |
| STACS Student<br>Assistant | 4               | 3                      | 5           | 2                   | 4           | 2        | 5   | 3                           | 4                             | 4                     | 3   | 3                         | 42      | 70.00% |
| Event organising           | 2               | 1                      | 1           | 2                   | 1           | 4        | 0   | 4                           | 2                             | 1                     | 2   | 1                         | 21      | 35.00% |
| LAWOTW                     | 1               | 5                      | 3           | 3                   | 4           | 3        | 4   | 2                           | 3                             | 3                     | 3   | 3                         | 37      | 61.67% |

## Creating and maintaining networks across campus



## Conclusions & recommendations



This began as a personal reflection on activities and internships undertaken but has proven a valuable resource in preparing for graduate scheme job applications & research into possible doctoral studies. It is possible an improved model might offer insight into the dilemmas students face when deciding whether to get involved in activities or not.

